

# AVTECH ELECTROSYSTEMS LTD.

NANOSECOND WAVEFORM ELECTRONICS
SINCE 1975

P.O. BOX 265 OGDENSBURG, NY U.S.A. 13669-0265 TEL: (315) 472-5270 FAX: (613) 226-2802 TEL: 1-800-265-6681 FAX: 1-800-561-1970 U.S.A. & CANADA

e-mail: info@avtechpulse.com

BOX 5120 STN. F OTTAWA, ONTARIO CANADA K2C 3H4 TEL: (613) 226-5772 FAX: (613) 226-2802

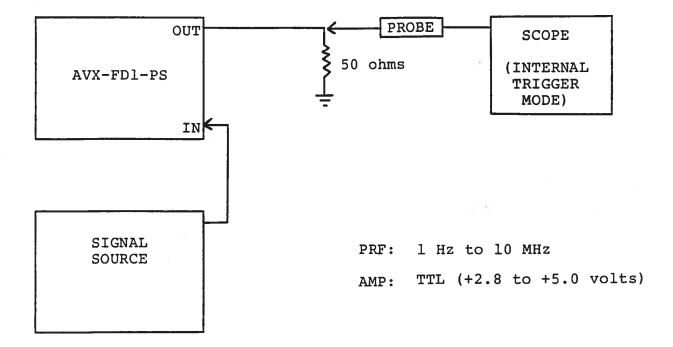
### INSTRUCTIONS

MODEL AVX-FD1-PS-M1 FREQUENCY DIVIDER

S.N.:

#### **WARRANTY**

Electrosystems Ltd. warrants products of manufacture to be free from defects in material and workmanship under conditions of normal use. If, within one year after delivery to the original owner, and after prepaid return by the original owner, this Avtech product is found to be defective, Avtech shall at its option repair or replace This warranty does not apply to units sembled, modified or subjected to said defective item. which have been dissembled, modified conditions exceeding the applicable specifications or ratings. This warranty is the extent of the obligation or liability assumed by Avtech with respect to this product and no other warranty or guarantee is either expressed or implied.



#### Notes:

- 1) With the R<sub>IN</sub> switch in the 1 K or the 50 ohm position, the input signal must be TTL (+2.8 to 5.0 volts).
- 2) Take care to insure that the output pulse width is less than 0.5 of the period of the output pulse train.
- 3) The division factor is controlled by the front panel thumbwheel switch (and may be varied from 2 to 999).
- 4) The output amplitude is fixed at +15 Volts and will drive an impedance as low as 50 ohms.
- 5) The unit can be converted from 110 to 220V 50-60 Hz operation by adjusting the voltage selector card in the rear panel fused voltage selector-cable connector assembly.
- 6) For additional assistance:

Tel: (613) 226-5772 Fax: (613) 226-2802

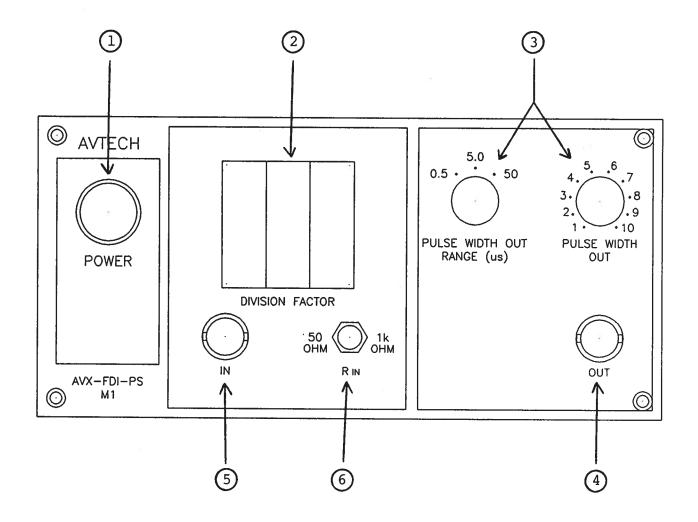


Fig. 2

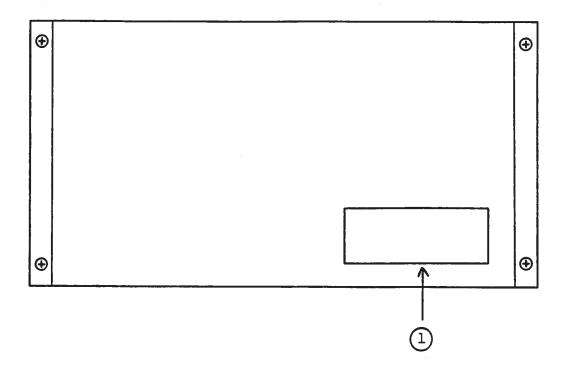
## FRONT PANEL CONTROLS

- ON-OFF Switch. Applies prime power to all stages. (1)
- (2) <u>DIVISION FACTOR</u>. Thumbwheel switch sets the division factor (2 to 999).
- PULSE WIDTH. Three position switch and one turn (3) control controls output pulse width as follows:

RANGE 1 50 ns to 500 ns RANGE 2 500 ns to 5 RANGE 3 5 us to 50 us

The output pulse width must be less than one half of the period of the output PRF at (4).

- OUT. BNC output connector provides +15 Volt pulses to (4) 50 Ohms (or higher).
- (5)
- $\overline{\text{IN, RIN}}$ . With the R<sub>IN</sub> switch in the 1 K or 50 Ohm position, the input signal at (5) must be TTL (+2.8 to (6) 5.0 Volts).



(1) <u>FUSED CONNECTOR, VOLTAGE SELECTOR</u>. The detachable power cord is connected at this point. In addition, the removable cord is adjusted to select the desired input operating voltage. The unit also contains the main power fuse (0.25A SB).

March 14/96

Disk: AVX-D, AVX-F Marie: FD1PSM1.INS